

VILPE®IO

Air intake and exhaust wall elements



- VILPE's IO Wall Element is available for both Air Intake and Air Intake & Exhaust ventilation
- Air Intake & Exhaust option includes adjustable reduction piece for different air flows
- Both versions available for duct sizes Ø 125 160 mm, or Ø 200 - 250 mm
- Both versions can be installed in both left- and right-sided air intake / air intake & exhaust configurations
- Exceptional rain rejection
- UV protection prevents colour defects



10 year colour warranty20 year technical warranty







Contents

VILPE IO Air Intake & Exhaust Wall Elements	4
Designed for Longevity	5
Easy to Install	5
When to Use the Reduction Piece	5
Airflow Pattern	5
Performance Data	6
Rain Rejection Data	6
Performance and Flow Data	7
Flow Noise	7
Air Ventilation Diagram	
Parts	8
Dimensions	9
Carbon Footprint	10
IO Product Carbon Footprint	10
Results	10
Packages	12
Standard Colours	12
Product Numbers	12

Sales and technical support Tel. 020 123 3222 sales@vilpe.com

> VILPE.COM

VILPE Oy Kauppatie 9 FI-65610 Mustasaari, Finland



VILPE® IO Air Intake & Exhaust Wall Elements

The VILPE IO Air Intake Wall Element and Air Intake & Exhaust Wall Element are exterior wall-mounted products which allow an installer to conveniently direct outdoor air through a building's exterior wall into a ventilation unit, as well as – in the case of the latter product – combining this with an exhaust air vent contained within a single, state-of-the-art package.

Thanks to the ambidextrous design of these products, the same unit can be used with either a left- or right-sided intake/intake & exhaust configuration. VILPE IO Wall Elements can be installed on a wide range of building types, but are primarily designed for individual apartments within a block. Both products are available in two sizes, one for duct sizes of Ø 125 or 160 mm, the other for duct sizes of Ø 200 or 250 mm. The Air Intake & Exhaust Element also includes a reduction piece in its product box, allowing for adjustment of the exhaust air speed depending on the size of the space being ventilated.

If required by building regulations, this Air Intake & Exhaust Wall Element's exhaust air flow can also be directed sideways at specific angles with a custom-made nozzle. Although more expensive than conventional parts, these nozzles are designed and 3D-printed at our Mustasaari factory to ensure complete accuracy– our design team should be contacted directly if this service is required.

The Air Intake Wall Element and Air Intake and Exhaust Wall Element can also be combined – for example, with an Intake Element on one side of a building or apartment and an Exhaust Element on the other.

Because the VILPE IOs' air intake vents are situated on the underside of the products, water and snow are effectively prevented from entering the wall elements. In rain rejection tests executed by VTT Technical Research Centre of Finland, no measurable amount of water was found in the intake air (ISO 5167-1/2:2003; EN 13030:2001). When moisture in the intake air is minimal, the risk of the IO elements freezing is small. In addition, the VILPE IOs' large air intake areas entail a smaller pressure loss. The recommended face velocity range of use is less than 2 m/s.



DESIGNED FOR LONGEVITY

VILPE IO Wall Elements are made of durable and recyclable polypropylene (PP), an environmentally safe material. The material is UV protected, allowing the products to withstand harsh weather conditions and severe sunshine without their colours deteriorating. Both products tolerate a constant temperature of -30°C to +80°C, as well as short periodic temperatures of -40°C to +120°C. VILPE provides the products with a 10 year colour guarantee, as well as a 20 year technical guarantee. Besides the standard colours offered on the last page of this brochure, VILPE also offers a range of custom colours if required, although these are more expensive than our standard colours and should be discussed directly with the sales team.

VILPE IO Wall Elements are also designed to keep the exterior of the building they are installed on clean, thanks to the raised molding on their outer surface. This is designed to minimize the problem of dust and dirt accumulating on the ventilation terminal and eventually flowing down the building's exterior wall, creating a grimy and streaky facade. Instead, the molding prevents the accumulated dust and dirt from reaching the wall, maintaining the building's clean appearance.

EASY TO INSTALL

It is quick and easy to install VILPE IO Wall Elements onto exterior walls. All screws and screw plugs are included in the package. Note that, to ensure the proper functioning of the products, nothing should be placed in front of a Wall Element once it has been installed. The table below shows when the reduction piece should be used; this information can also be found in the installation instructions. It should be noted that the IO 125/160 air intake element includes a mounting frame, while the IO 200/250 must instead be mounted directly onto the wall.

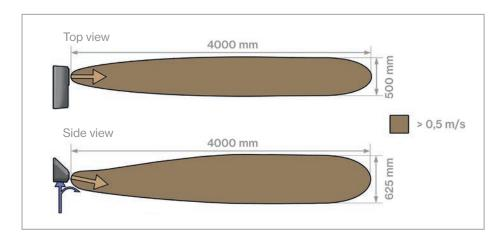
WHEN TO USE THE REDUCTION PIECE

The exhaust airflow needed to reach 5 m/s outflow velocity is listed below.

VILPE IO	Exhaust airflow, I/s (m³/h)		
	Reduction piece needed	No reduction piece needed	
IO 125	18-27 (65-97)	>27 (>97)	
IO 160	30-44 (108-158)	>44 (>158)	
IO 200	48-70 (173-251)	>70 (>251)	
IO 250	72-106 (261-381)	>106 (>381)	

AIRFLOW PATTERN

VILPE IO 125 without the reduction piece. Airflow 30 l/s (108 m³/h).

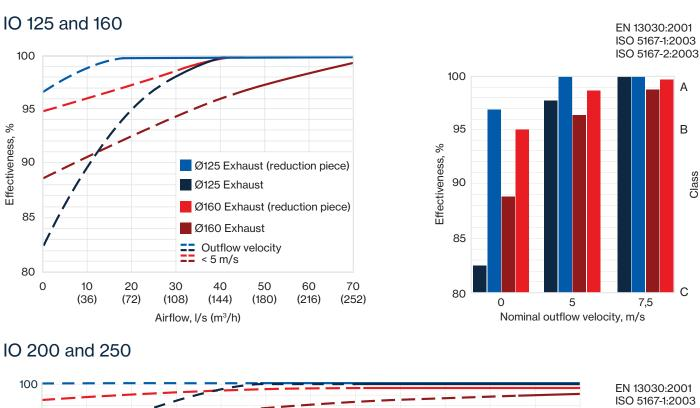


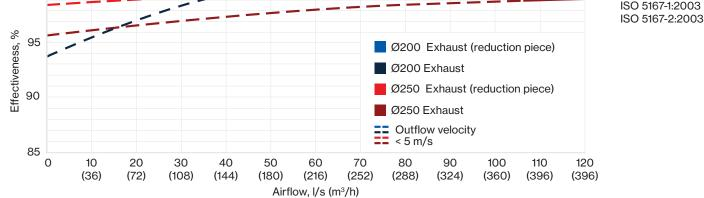


An IO wall element in one of the 'custom colours' mentioned on the left: this is 'Pastel Yellow' (RAL 1034)

RAIN REJECTION

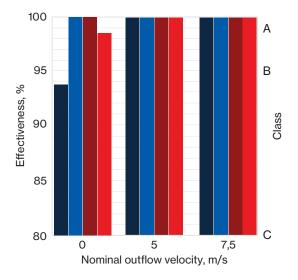
Rain rejection data for exhaust air. No measureable amount of water in the intake air.



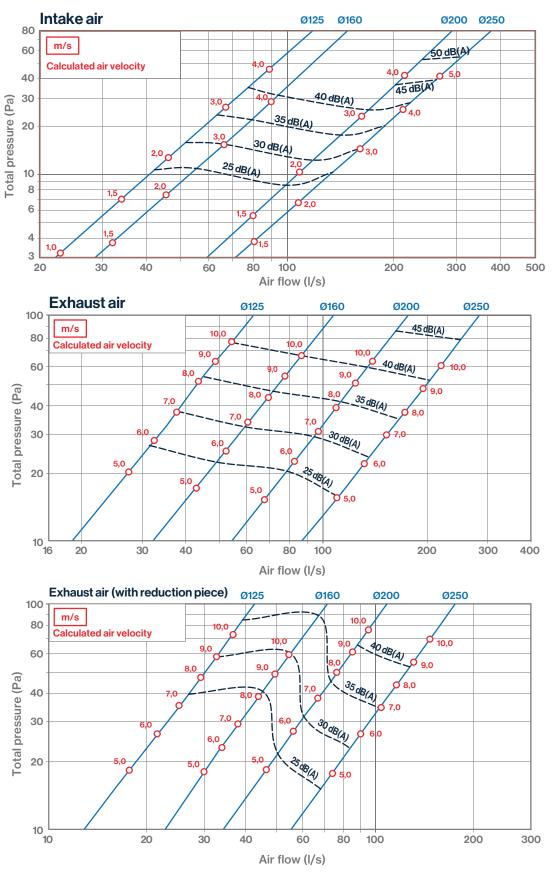




The exhaust air section of the IO Wall Element should be covered if the ventilation unit is switched off or not in use for a longer time period (for instance, in connection with the installation).



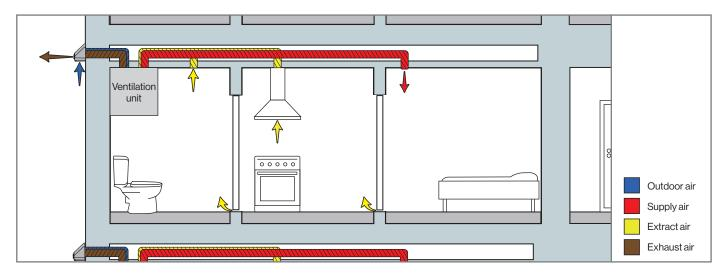
PERFORMANCE AND FLOW DATA



EN 12238:2001 ISO 5135:1997 ISO 5167-1:2003 ISO 5167-2:2003

AIR VENTILATION DIAGRAM

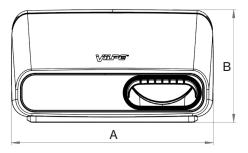
An example of a ventilation system in an apartment with a VILPE IO wall element.



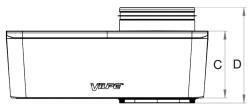
PARTS ULPE 10 125/160 In special cases, we can design a tow angle can be re-directed. MULPE 10 125/160 ari intake element MULPE 10 200/250 ari intake element

DIMENSIONS

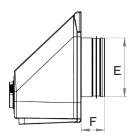
VILPE IO wall element



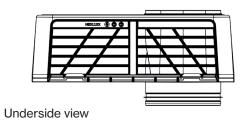
Front view



Top view



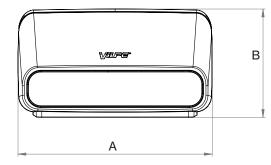
Side view



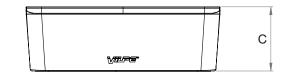
	IO 125	IO 160	IO 200	IO 250
Α	427	427	650	650
В	238	238	367	367
С	141	141	200	200
D	201	201	265	265
Е	125	160	199	249
F	50	50	50	50

Dimensions of the IO wall elements in millimetres.

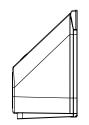
VILPE IO air intake element



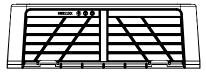
Front view



Top view



Side view



Underside view

Patented in Europe. European patent pending.

IO PRODUCT CARBON FOOTPRINT

Carbon Footprint calculations for all six VILPE IO product models were executed in 2022 by Ramboll, an independent outside agency. Carbon Footprint refers to the total of greenhouse gas emissions caused during the life cycle of a product.

The study follows the standardized methods of Life Cycle Assessment (LCA) and guidelines of the standard ISO 14067:2018 Carbon footprint of products. Results are calculated per one piece of product in kilograms of CO_2 equivalent (kg CO_2 -eq).

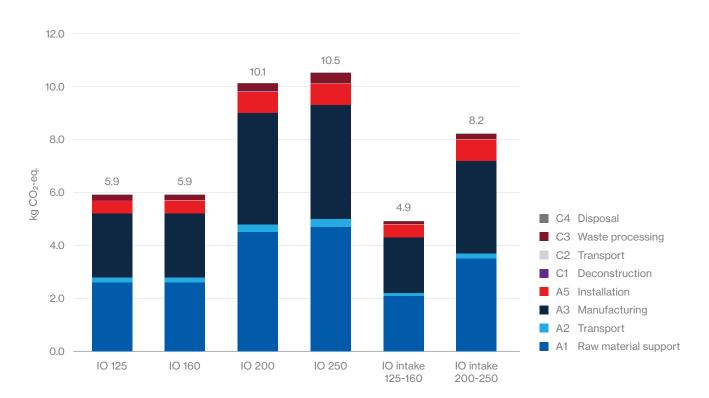
The following life cycle stages were considered when calculating the carbon footprints of the products:

- Raw material supply
- Raw material transportation to manufacturing
- Manufacturing
- Installation
- End of life stage (deconstruction, transport to waste processing, waste processing and disposal)

Optional distribution and use stages were excluded; during the use, IO products are low maintenance, and their emissions are considered very low.

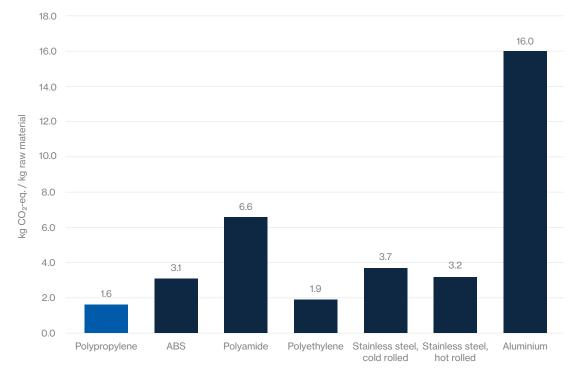
RESULTS

The IO products are made of similar raw materials at the same production facility but vary in size. 42–45 % of the emissions are related to the raw material supply, and manufacturing emissions at VILPE's production facility in Mustasaari form approximately 41–42 %. Installation stage forms 8–11 % of the product carbon footprint, whereas the remaining calculated life cycle stages are only 5–7 %.



Product carbon footprint of the IO product family

Most of the raw material supply related emissions come from polypropylene, the main raw material used in the IO products. Polypropylene's emissions are, however, lower compared to other raw material alternatives – for example, one kilogram of polypropylene is 1.6 kg CO_2 -eq, when one kilogram of aluminium is 16 kg CO_2 -eq.



Alternative raw material supply

NB. Presented raw material supply related emissions are indicative and based on generic data from Plastics Europe, Eurofer and International Aluminium Institute (IAI).

Most of the manufacturing emissions come from electricity consumption in VILPE's factory. The data for the study was collected in 2021, while installation of ground source heat pump system to VILPE's factory was still in progress. The system began operations in autumn 2021 and has reduced the factory's CO_2 emissions significantly. Combined, both the ground source heat pump cooling and heating systems allow VILPE to efficiently cool its factory buildings, production machinery and molds using ground source energy, with some of the heat from this process being then stored in the bedrock beneath the factory to then be used to help heat the buildings during the colder months of the year.



PACKAGES

IO wall element package contents:

- VILPE IO wall element with exhaust and reduction pieces
- Screws and screw plugs
- Installation instructions

IO intake air element package contents:

- VILPE IO intake air element
- Screws and screw plugs
- Installation instructions

STANDARD COLOURS



Please inquire about specialised colour options from our sales team.

NAME VILPE IO 125 wall element	COLOUR off-white	PRODUCT NO. 370000	DELIVERY Stock
	black grey red brick red	370002 370007 370008 370009	Stock Stock Stock Stock Stock
VILPE IO 160 wall element	off-white black grey red brick red	370100 370102 370107 370108 370108 370109	Stock Stock Stock Stock Stock
VILPE IO 200 wall element	off-white black grey red brick red	370200 370202 370207 370208 370208 370209	Stock Stock Stock Order Order
VILPE IO 250 wall element	off-white black grey red brick red	370300 370302 370307 370308 370309	Stock Stock Stock Order Order
VILPE IO 125/160 air intake element	off-white black grey red brick red	370120 370122 370127 370128 370128 370129	Order Order Order Order Order
VILPE IO 200/250 air intake element	off-white black grey red brick red	370130 370132 370137 370138 370139	Order Order Order Order Order

Please note that the VILPE IO air intake elements and some of the wall elements are made to order and are not kept in stock. Always check the delivery status with the sales team before placing your order.







> VILPE.COM

VILPE Oy Kauppatie 9 FI-65610 Mustasaari, Finland Sales and technical support Tel. 020 123 3222 sales@vilpe.com

